DIGITAL RESOURCE GUIDE MAGAZINES & NEWS





What is PressReader?

The PressReader website and smartphone and tablet mobile app lets you read current magazines and newspapers from many countries in a full-color, full-page format. Mobile devices can read on or offline. Browse by language, category, or country to select from over 5,000 publications in 60+ languages.

PressReader includes today's *Chicago Sun Times* and today plus two days back issues of the *Chicago Tribune*.

How to access PressReader

Inside the Library

1. Go to <u>https://www.pressreader.com/</u> in any web browser

Outside the Library – using desktops, laptops, or mobile apps

- 1. Go to the library's website, <u>lincolnwoodlibrary.org</u>
- 2. Select **Digital Library**.
- 3. Scroll down and select View Resource under PressReader
- 4. Select Sign in, and then select Library or Group.'
- 5. Enter **Lincolnwood** in Search Libraries and Groups if Lincolnwood does not appear in the suggestions.
- 6. Select Lincolnwood Public Library.
- 7. Enter your full 21242000XXXXXX library card number
- 8. Enter your **PIN**. If you need help resetting yours, contact adult services at 224-233-1841.
- 9. Check the **two checkboxes** beneath the PIN field.
- 10. Select Log In.

2

Download the PressReader app

The PressReader application can be used in the Library on our LPLD-WIFI network to access PressReader without any action.



You can also login from anywhere (see above).

For more information about using library resources, please visit our website <u>lincolnwoodlibrary.org</u> or stop by the Adult Services desk in the library.

- Open your device application store.
- Search for PressReader and download it. You may have to enter your password, depending on your settings.

Signing in to the app

Signing in to the app requires authenticating your Lincolnwood Library card just like signing in to their website.

- Once the app has installed, open it on your device.
- Dismiss any introductory messages that appear. The app may prompt you to sign in automatically. If it does not, press Sign In or Accounts.
- Look below Apple, Facebook, and Google sign-in options and select Libraries & Groups.
- We recommend not allowing the app to know your location if it asks. Press **Select Library or Group**. Then press into **Search Libraries and Groups** and type in **Lincolnwood**.
- Select Lincolnwood Library from the results once it appears.
- Press Sign In.
- On the page that loads, enter your **21242000XXXXXX** Library card number without spaces. Press **Submit**.

Navigating PressReader

PressReader is designed with mobile devices in mind. On desktop and laptop computers, you may have to scroll or drag screens the opposite way than you would expect.

Move that way

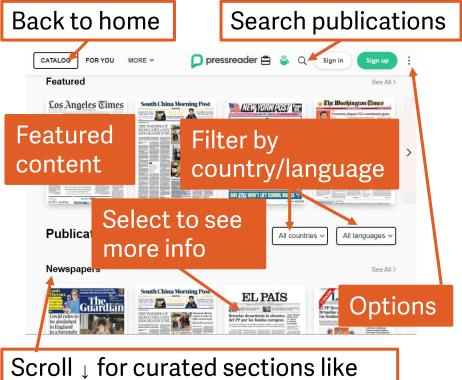


For more detailed instruction, book a one-on-one session with a librarian. Registration requires a Lincolnwood Library Card. For scheduling, contact Adult Services at (224) 233-1859.

Browsing the PressReader homepage

Our Library subscription offers all PressReader publications. The homepage lets you to browse and search them.

- Select Search and then press **Advanced Search** to see keyword search, or filter **languages**, **publications** and more.
- On mobile devices, access filters in the **Browse** section.
- Scroll for publication types Newspapers or Magazines
- In any of the curated lists, select See All for more.
- Select any cover to see more information about a newspaper or magazine.
- If any PressReader page stops responding, try reloading it with your system **Refresh** button.



magazines, publication categories

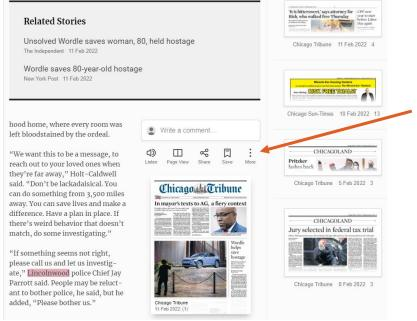
4

For more information about using library resources, please visit our website <u>lincolnwoodlibrary.org</u> or stop by the Adult Services desk in the library.

Searching PressReader

You can search by keyword in basic search. In advanced search you can search by language, publication title, date, or author.

- Select **Search** and start typing your keyword search, or press **Advanced Search** to see additional options.
- Keyword matches are highlighted in red. Press result titles or publication covers to see result full text. Articles stay in-line with other results for an immersive experience.
- Use your system \leftarrow button to exit search



- Scroll the opposite way as described on page 3.
- Select sections of the paper on the bottom.
- Switch between Page View and Title View in the : menu.
- Make content larger by using your standard system method of zooming, like the scroll wheel on many mice.
- Select specific articles highlighted in green to read them on one screen in a more focused view.
- If back issues are available, they're displayed in the calendar on desktop and below the current issue on mobile.

For more detailed instruction, book a one-on-one session with a librarian. Registration requires a Lincolnwood Library Card. For scheduling, contact Adult Services at (224) 233-1859.



For You

Downloaded

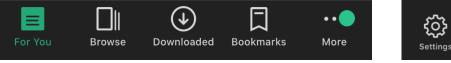
Bookmarks

HotSpot Map

Accounts

The app has sections at the bottom of smartphones and on the left side for tablets. **For You** is suggested content. **Browse** shows **Search**, **Categories**, **Countries**, and **Languages**. **Downloaded** shows offline content available to read without Internet access. **Bookmarks** shows articles you've marked to read later.

6

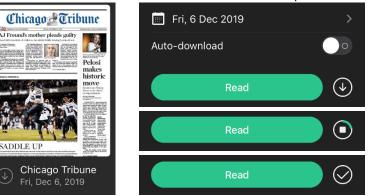


For more information about using library resources, please visit our website <u>lincolnwoodlibrary.org</u> or stop by the Adult Services desk in the library. The smartphone app hides **Accounts** and **Settings** in a **More** menu, while the tablet app shows them in the default menu.

Downloading content to read offline for mobile

Issues can be downloaded over Wi-Fi or cell phone networks. Customize this in **More** > **Settings** > **General** > **Download Over Wi-Fi Only** (pick green on or blank off). They can be read while you don't have a network connection, like while in an airplane.

- 1. Find the newspaper or magazine issue you want.
- 2. Press the **down arrow** beneath the preview or by the **Read** button. A **circle** shows the progress or ability to **Stop**. A **checkmark** means the download has completed.



- 3. Use the < button to return to exit the issue.
- 4. When you're ready to read it, go to the **Downloaded** section.
- 5. Press the cover of an issue you've downloaded to read it.

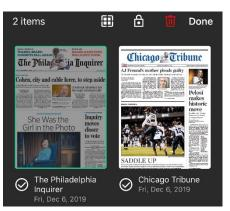
Downloaded

Deleting downloads

- In the Downloaded section of the app, press the ... button.
- Press Edit. Press the issues you want to delete.
- Press the red trash bin icon.

For more detailed instruction, book a one-on-one session with a librarian. Registration requires a Lincolnwood Library Card. For scheduling, contact Adult Services at (224) 233-1859.

Q



LINCOLNWOOD LIBRARY lincolnwoodlibrary.org • 847-677-5277

Are you looking for even more news? Use your Library card to read digital magazines on Flipster.

Flipster

Lincolnwood Public Library