# DIGITAL RESOURCE GUIDE LEARNING

## Tutor.com





#### What is Tutor.com?

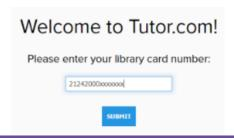
Tutor.com offers one-to-one learning solutions for students through educational institutions such as colleges, universities, K-12 schools, and public and state libraries as well as through corporations for employee benefits and workforce development. Tutor.com connects learners with qualified, expert tutors online, on-demand. They provide tutoring services in more than 200 academic subjects and test preparation areas in an engaging and uplifting learning environment.

## Offerings

- Online classroom and learning support for K-12th grade as well as intro-level college students, adult learners, and job seekers
- Live tutors using text or voice chat, video lesson libraries
- 24/7 drop-off reviews
- College admissions test preparation
- Graduate school admissions test preparation
- Practice guizzes & skill drills
- SkillsCenter resource library

#### How to access Tutor.com

- 1. Go to the library's website, <u>lincolnwoodlibrary.org</u>
- 2. Hover over **Resources**. Select **Resource Quick Links**.
- 3. Then select **View Resource** to the right of Tutor.com.
- 4. Enter your **21242000XXXXXX** library card number with no spaces and select **Submit**.



For more information about using library resources, please visit our website <u>lincolnwoodlibrary.org</u> or stop by the Adult Services desk in the library.

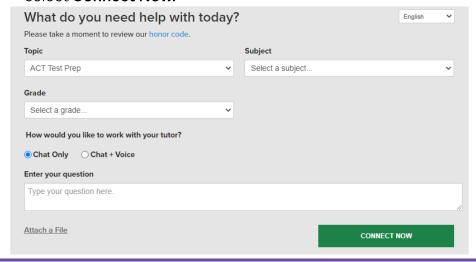
#### What next?

#### Get Help from a Tutor Right Now! Create an account or sign in with your library card number. Already have an account? Sign in here. First name: . Tutor.com To Go" - Get access to our mobile app for iPod Touch, iPhone, and Library card number: 21242000XXXXXX · Favorite Tutors - Had an awesome session? Favorite your tutor and connect (this will be your username) again and again Email address: (optional) · Tutor.com Locker - Store your assignments, class notes, projects, and more, Password: · Previous Sessions - Review and share saved sessions Confirm password: Date of Birth: Month ✓ Day ✓ Year ✓ ☐ I agree to the Terms of Use. CREATE ACCOUNT

 We recommend you create a free Tutor.com account to unlock extra features, save resources for later, and keep track of your progress. If you're under 13, your caregiver can create the account for you.



- 2. Once you're logged in, select **Connect** to start getting help.
- 3. Fill out the **What do you need help with today?** form and select **Connect Now**.



For more detailed instruction, book a one-on-one session with a librarian. Registration requires a Lincolnwood Library Card. For scheduling, contact Adult Services at (224) 233-1859.

Scroll down to the bottom and select Take the tour to get an overview of how Tutor.com works.

#### More on working with a tutor

Tutor.com offers live tutors from 8am-10pm daily. Choose from a variety of topics which are divided into subjects and grade level.

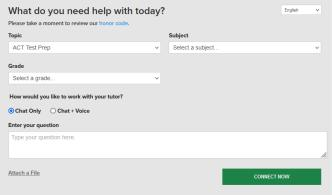






#### Hi Name!

Live one-to-one help is available 8:00 a.m. - 10:00 p.m. Get a tour of Tutor.com!



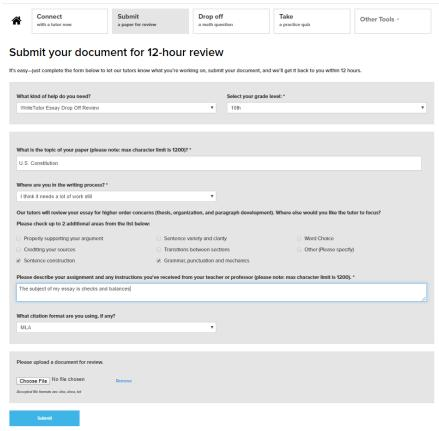
## Connecting with a tutor

- · Click on the **Topic** box and select the topic you want help with.
- Click on the Subject box to select a specific subject within the topic.
- Click on the Grade box to select the grade level of the subject.
- If desired, click on the box under Grade to request a tutor who can instruct by voice chat.
- Enter your question in the box marked Enter Your Question. If you need to include a diagram or other visual help, click on Attach a File below and choose the file from your hard drive, flash drive, etc.
- Click the CONNECT NOW button.

For more information about using library resources, please visit our website <u>lincolnwoodlibrary.org</u> or stop by the Adult Services desk in the library.

#### Submitting documents for review

Tutor.com has a staff of tutors who can check your essay, résumé, or cover letter for factual errors, grammar, and other issues that could impact the effectiveness of your document.

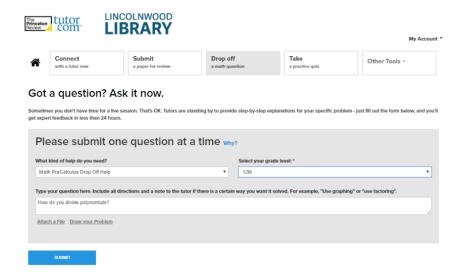


- Under What kind of help do you need? box, select WriteTutor Essay or Job Help.
- Select your **grade level** if applicable.
- Explain the topic of your paper.
- Select from the Where are you in the writing process box, followed by selecting any boxes you want the tutor to focus on.

- Describe your assignment, including instructions from your teacher.
- If your teacher requires a citation format, select one from the box.
- Upload the document for review, then click Submit.

#### Dropping off a math question

Mathematics can be difficult sometimes, and as exams near, a live tutor session for more complex questions may take up too much time. In addition to live tutoring, one can send a question to a tutor, who will send feedback within 24 hours.



- Under the What help do you need? box, select a topic.
- Select your grade level.
- Type your question in the box.
- If required, attach a file by clicking the link. Alternatively, you can click on Draw your problem to illustrate the problem.
- Click the Submit box.

For more information about using library resources, please visit our website <u>lincolnwoodlibrary.org</u> or stop by the Adult Services desk in the library.

#### **Exam preparations**

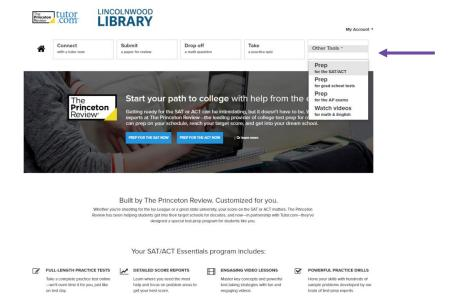
Tutor.com offers practice testing for high school and college students. These tests include practice tests, score reports, and even timing accommodations.

#### High School:

- SAT/ACT
- AP Biology
- AP Physics
- AP U.S. History
- AP World History

#### College:

- GRE
- MCAT
- LSAT
- GMAT



## How to access practice exams

- Click from the Other Tools menu and select you exam of choice.
- Select the test from one of the blue boxes.
- On the top of the page, select Practice Tests.

For more detailed instruction, book a one-on-one session with a librarian. Registration requires a Lincolnwood Library Card. For scheduling, contact Adult Services at (224) 233-1859.

## LINCOLNWOOD LIBRARY

lincolnwoodlibrary.org • 847-677-5277

Looking for something to read or watch? Use your Library card to try Hoopla for movies, TV shows, ebooks, eaudiobooks, and more.



